

### KanCare Executive Summary

Update to Bob Bethell Bethell KanCare Oversight Committee (data reported through September 2018)

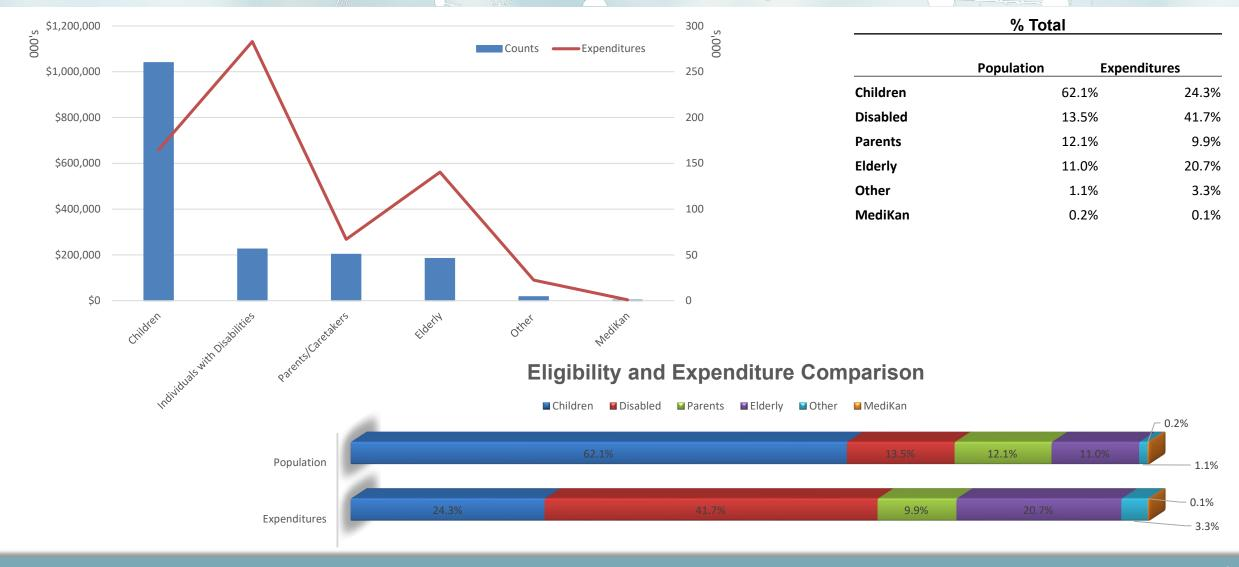
November 8-9, 2018



## KANCARE CAPITATION AND MEMBERS

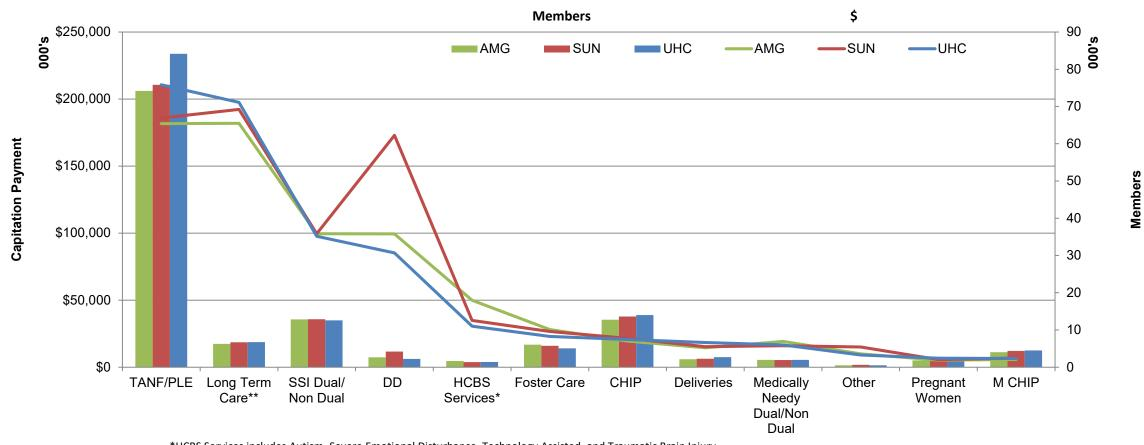


# Medicaid/CHIP Member Eligibility and Expenditures Calendar Year 2018 (January – August)





### August YTD CY 2018 Capitation Comparison with Members

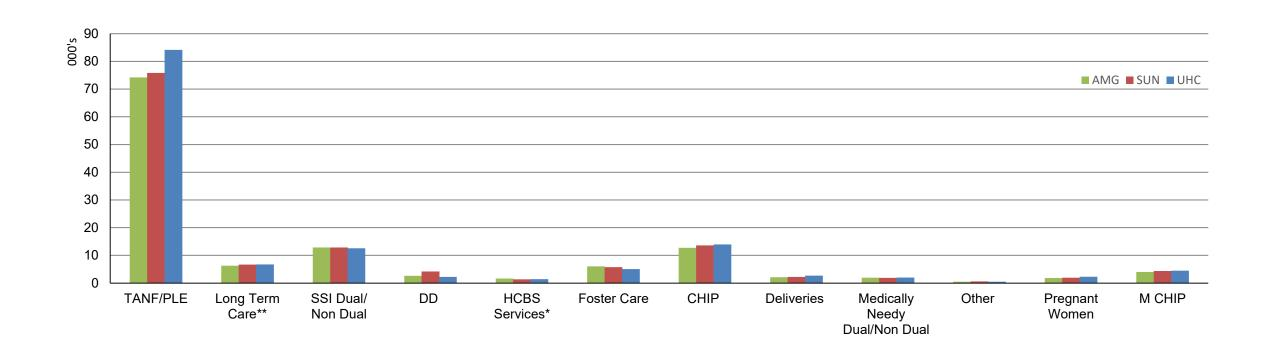


<sup>\*</sup>HCBS Services includes Autism, Severe Emotional Disturbance, Technology Assisted, and Traumatic Brain Injury

<sup>\*\*</sup>Long Term Care includes Nursing Facilities, Money Follows the Person Frail Elderly and Physically Disabled, and the Physically Disabled and Frail Elderly Waivers



# Members by Cohort YTD 2018 (January - August)

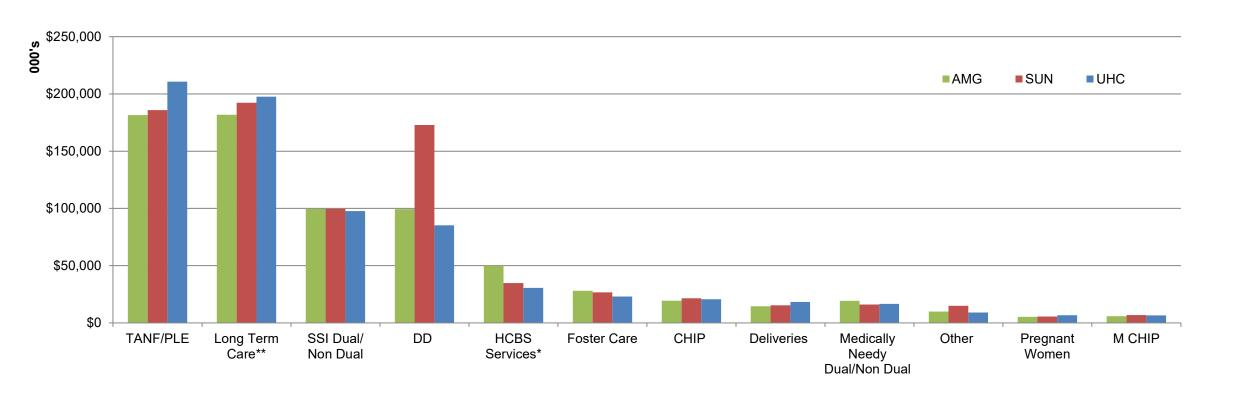


<sup>\*</sup>HCBS Services includes Autism, Severe Emotional Disturbance, Technology Assisted, and Traumatic Brain Injury

<sup>\*\*</sup>Long Term Care includes Nursing Facilities, Money Follows the Person Frail Elderly and Physically Disabled, and the Physically Disabled and Frail Elderly Waivers



### Capitation Payments by Cohort YTD 2018 (Jan-Aug)

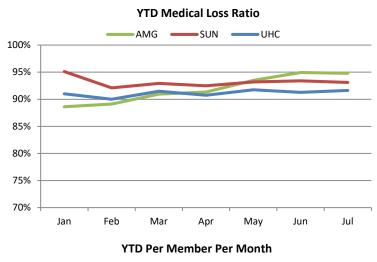


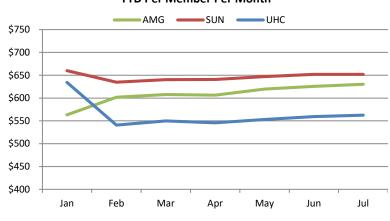
<sup>\*</sup>HCBS Services includes Autism, Severe Emotional Disturbance, Technology Assisted, and Traumatic Brain Injury

<sup>\*\*</sup>Long Term Care includes Nursing Facilities, Money Follows the Person Frail Elderly and Physically Disabled, and the Physically Disabled and Frail Elderly Waivers

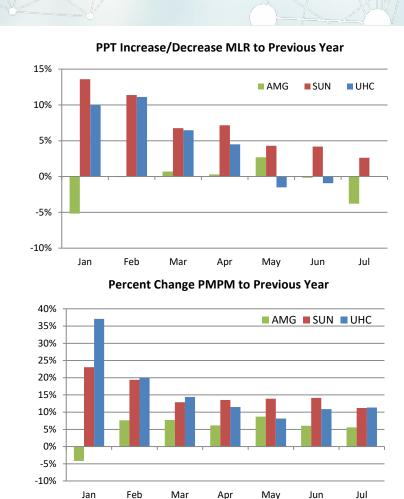


### Medical Loss Ratio and Per Member Per Month CY 2018





MLR=Total Claims Paid/Capitations



PMPM= Current Expenditures/ Current Members/12 months



# KANCARE PROVIDER NETWORK



# Provider Network

KanCare MCO	# of Unique Provider/ Locations as of 12/31/17	# of Unique Provider/ Locations as of 3/31/18	# of Unique Provider/ Locations as of 6/30/18	# of Unique Provider/ Locations as of 9/30/18*
Amerigroup	27,107	29,066	26,544	33,230
Sunflower	31,168	27,441	27,433	30,886
UHC	31,247	31,259	30,819	38,196

#### NOTES:

Provider number reflects the number of unique providers per name, NPI and city. Since Kansas is a highly rural state with many providers serving in multiple clinic locales, this report reflects more accurately network capacity.

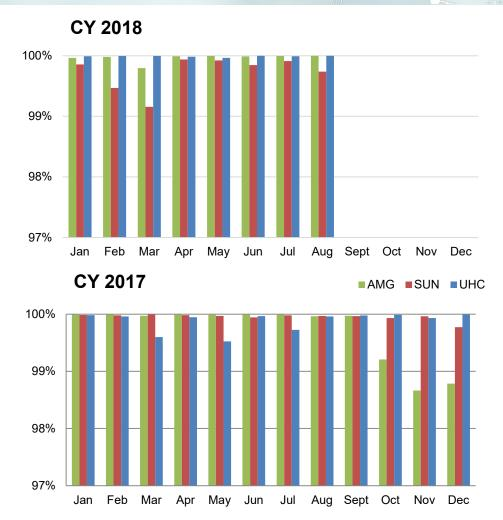
\*Changes to MCO reporting implemented in Q3-2018 now provide more complete HCBS provider counts. Specifically, for providers who travel to the member for services, the count now includes a count of each county in which a provider is contracted to provide services.



# **KANCARE CLAIMS OVERVIEW**



# Claims Data - % Clean Claims Processed Within 30 days



Claims Processed 2018 (Jan-Sept)	Tot	tal claim cou	Tota	Total claim %			
Service Type	AMG	SUN	UHC	AMG	SUN	UHC	
Pharmacy	1,450,992	1,665,172	1,359,207	35%	36%	34%	
Medical	1,420,996	1,237,589	1,216,437	34%	27%	30%	
Behavioral Health	434,421	574,979	493,330	11%	13%	12%	
Hospital Outpatient	242,724	243,476	237,520	6%	5%	6%	
HCBS	224,841	424,272	287,931	5%	9%	7%	
NEMT	105,436	120,842	126,992	3%	3%	3%	
Dental	104,531	116,494	114,313	3%	3%	3%	
Nursing Facilities	65,471	92,539	71,076	2%	2%	2%	
Vision	59,241	74,984	63,396	1%	2%	2%	
Hospital Inpatient	26,661	26,502	20,886	1%	1%	1%	
Total All Services	4,135,314	4,576,849	3,991,088	100%	100%	100%	

#### Contact Standard: 100% of Clean Claims Processed within 30 days

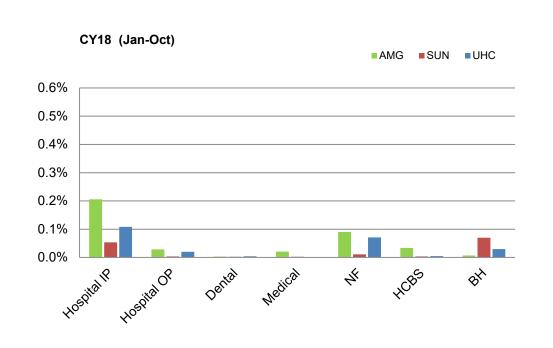
A clean claim is a claim that can be paid or denied with no additional intervention required and does **not** include: Adjusted or corrected claims, Claims that require documentation (i.e., consent forms, medical records) for processing, Claims from out-of-network providers that require research and setup of that provider in the system, Claims from providers where the updated rates, benefits or policy changes were not provided by the State 30 days or more before the effective date (these claims may be pended until rates are loaded so the appropriate amounts can be paid)

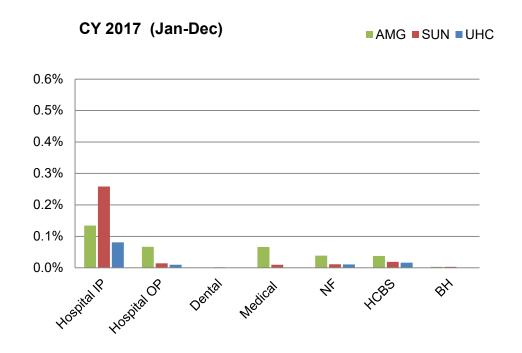
**Percent** = Number clean claims processed within 30 days divided by Number of claims received

**Processed** = adjudication decision making of a claim being approved to paid or denied.



### Claims Data - Percent of Claims Adjusted more than 3 times





#### YTD claim requiring adjustments greater than 3 times represents Accuracy

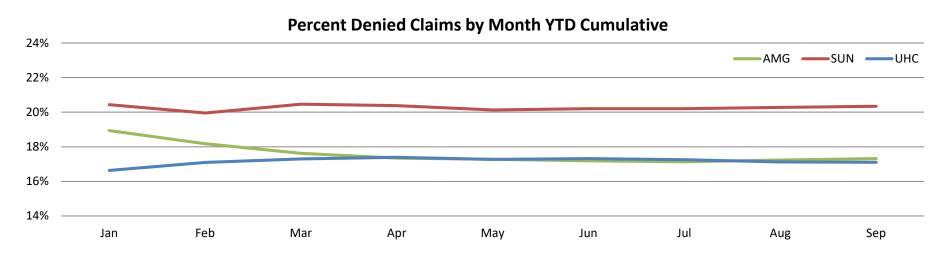
Purpose: The purpose is to review payment accuracy

**Methodology: Monitoring** the frequency of the claims adjustments by MCO in each category utilizing the total claims adjusted/claims processed (category provider type: Hospital Inpatient, Hospital Outpatient, Dental, Medical, Nursing Facilities, HCBS, BH). Pharmacy, Vision and NEMT Have had 0% adjustments over 3 times for over one year so have been dropped from this report. Pharmacy is point of sale processing so will not have adjustments

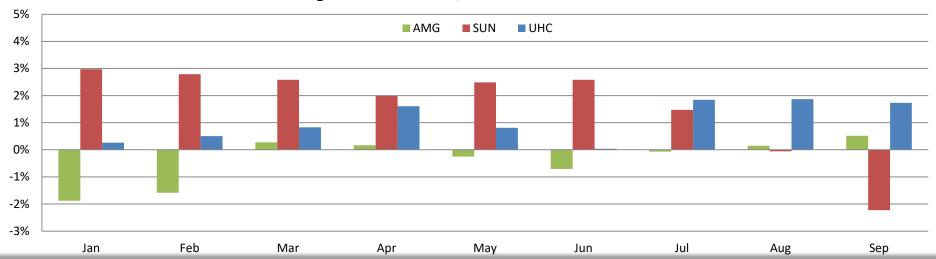
Total YTD claims adjusted 4 or more times divided by the YTD total number of claims processed by service type.



# Claims Denial Data CY17-18



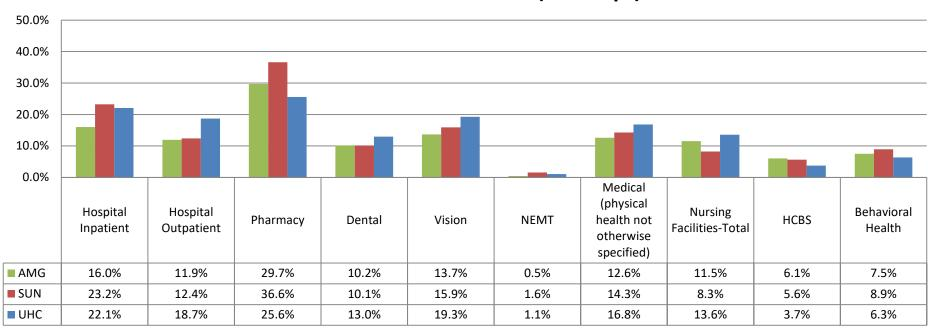
#### **Percentage Point Increase/Decrease From Previous Year**





### Claims Denial Data

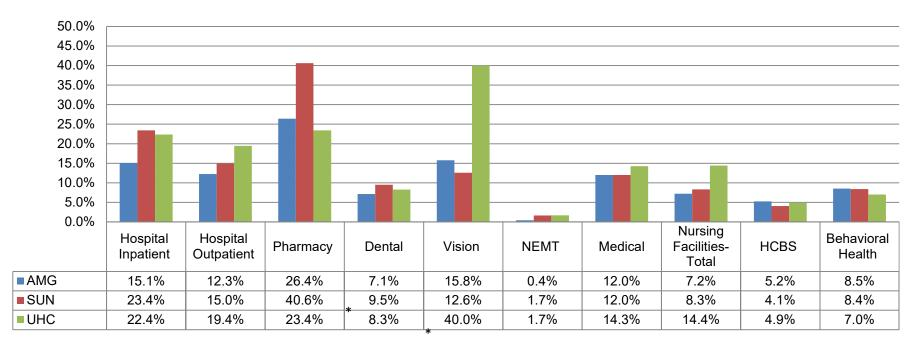
#### Percent Denied YTD 2018 (Jan-Sept)





### Claims Denial Data

#### **Percent Denied CY 2017**



<sup>\*</sup>Vendor Change



# KANCARE MEMBER BENEFITS



# Value Added Services - January- September 2018

Amerigroup	Members YTD	Total Units YTD	Total Value YTD	Sunflower	Members YTD Tot	al Units YTD	Total Value YTD	United	Members YTD Tot	otal Units YTD To	tal Value YT
		1014110111101110	.014.74.00								
Member Incentive Program	1,324	2,165	\$1,190,086	CentAccount Healthy Rewards	53,650	53,650	\$585,657	Additional Vision Services	2,870	8,772	\$221,95
Adult Dental Care	2,381	2,576	\$336,837	Dental visits for adults	2,848	4,183	\$250,738	Home Helper Catalog Supplies	2,843	4,389	\$122,31
Mail Order OTC	1,259	5,537	\$102,544	Comprehensive Medication Review	4,954	7,160	\$199,380	Baby Blocks Program and Rewards	772	772	\$92,64
Healthy Families Program	61	61	\$50,000	Smoking cessation program	427	427	\$102,480	Adult Dental Services	1,737	1,797	\$67,13
Pest Control	115	142	\$18,275	Start Smart for Your Baby	2,045	2,045	\$57,567	UHC Health Rewards Program	4,374	4,374	\$51,42
Grief Counseling	6	42	\$8,400	Member Connections Home Visiting Program	1,559	1,559	\$40,752	Adult Dentures	90	95	\$45,84
Air purifier with a permanent ilter	76	78	\$6,862	In-home telemonitoring: service	143	143	\$35,750	Additional Podiatry Visits	189	424	\$30,21
Boys and Girls Club Membership	100	100	\$5,000	Healthy Solutions for Life - Disease Management	16,708	16,708	\$33,416	Membership to Youth Organizations*	431	431	\$21,55
smoking Cessation Program	27	29		Community Programs for Healthy Children: Boys & Girls Clubs	312	312		Pest Control	33	33	\$8,00
Additional Respite Care for DD Waiver Population	8	59		Farmers Market Vouchers	1,150	1,150		Medications Calendar	1,800	1,800	\$3,88
Additional Personal Care Services for IDD Wavier Population	4	341	\$938	Dentures	5	10	\$7,058	KidsHealth	12,000	12,000	\$3,84
Veight Watcher Vouchers	12	12	\$443	Respite care	11	555	\$1.804	Sesame Street - Food For Thought	77	77	\$2,69
Adult Podiatry	14	20	·	Healthy Solutions for Life - Weight Management Program	679	679		Adults Parks and Rec Catalog	32	32	\$1,60
Respite Care for FE Waiver	1	128		Sunny's Kid Club	392	392		A is for Asthma	899	899	\$45
			, , ,	Adopt-A-School Program	125	4	\$900				,
				In-home telemonitoring: install	16	16	\$350				
				Hospital companion	1	56	\$182				
Grand Total	5,142	11,290	\$1,729,641	Total	85,025	89,049	\$1,345,625	Total	28,147	35,895	\$673,55



# Value Added Services – January - December 2017

Amerigroup	Members YTD	Total Units YTD	Total Value YTD	Sunflower	Members YTD	Total Units YTD	Total Value YTD	United	Members YTD	Total Units YTD	Total Value YTD
								Rewards for Preventive Visits or			
Adult Dental Care	3,315	4,105	\$508,242	CentAccount debit card	77,198	77,198	\$827,461	Health Actions	45,532	45,532	\$127,324
Member Incentive											4
Program	8,554	20,284	\$401,965	Dental visits for adults	4,819	7,260	\$363,352	Adult Dental Services	2,148	2,148	\$124,672
Mail Order OTC	1,301	8,152	\$148,404	Pharmacy Consultation	6,513	9,766	\$232,764	Home Helper Catalog Supplies	2,977	2,977	\$97,833
Healthy Families								Baby Blocks Program and			
Program	42	42	\$75,000	Smoking cessation program	681	681	\$163,440	Rewards	805	805	\$96,600
				Healthy Solutions for Life - Disease							
Pest Control	137	166	\$23,918	Management	49,842	49,842	\$99,684	Adult Briefs	915	915	\$84,341
Additional Respite Care											
for DD Waiver	25	200	44.5.500	6 6	2.500	2.500	475.077			2 22 4	400.070
Population	25	296	\$16,690	Start Smart	2,699	2,699	\$75,977	Additional Vision Services	1,921	2,324	\$83,979
Member				Manakan Cananaki ana Hana Misiki na							
Transportation to Community Locations	57	252	\$14,067	Member Connections Home Visiting Program	2,450	2,450	\$62.552	Adult Dentures	140	140	\$73,382
Boys and Girls Club	57	252	\$14,067	Lodging for specialty and inpatient	2,450	2,450	\$62,552	Membership to Youth	140	140	\$75,562
Membership	158	160	\$8,000		47	310	\$25 110	Organizations	685	685	\$34,250
Smoking Cessation	138	100	30,000	care	77	310	\$25,110	Organizacions	083	003	754,250
Program	38	41	\$6 444	Respite care	66	4,694	\$15 256	Weight Watchers - Free Classes	181	181	\$21,539
Air purifier with a	33		φο,	nespite care		.,03 .	ψ13)230	Treatment Tree diasses	101	101	Ų21,333
permanent filter	34	34	\$3,086	Farmers Market Vouchers	1,365	1,365	\$13,650	Additional Podiatry Visits	167	167	\$21,250
Weight Watcher				Frail & Elderly incontinence				,			
Vouchers	38	35	\$1,291	supplies	306	1,579	\$10,802	Pest Control	35	35	\$8,500
Additional Personal											
Care Services for IDD				SafeLink®/Connections Plus cell							
Wavier Population	7	488	\$1,288	phones	198	198	\$9,470	KidsHealth	12,000	12,000	\$7,000
Respite Care for FE				Community Programs for Healthy							
Waiver Population	1	102	\$306	Children: Boys & Girls Clubs	543	543	\$8,145	Medications Calendar	1,661	1,661	\$5,064
				Healthy Solutions for Life - Weight							
				Management Program	1,118	1,118	\$2,236	A is for Asthma	1,147	1,147	\$574
								Follow-Up After Behavioral			
				Meals for specialty and inpatient				Health Hospitalization - \$25			
				care	19	60	\$1,500	Reward	18	18	\$450
				Hospital companion	6	336	\$1,092	Sesame Street - Food For Thought	11	11	\$385
				Healthy Schools & Adopt-A-School							
				Program	100	1	\$225	Adults Parks and Rec Catalog	5	5	\$250
TOTAL	13,723	34,157	\$1,208,701	TOTAL	147,970	160,100	\$1,912,716	TOTAL	70,348	70,751	\$787,393
KanCare Grand Total	232,041	265,008	\$3,908,810								



# In Lieu of Services CY 2018 (January – September)

Amerigroup	Unduplicated Members	Value of Services Avoided	Sunflower	Unduplicated Members	Value of Services Avoided	United	Unduplicated Members	Value of Services Avoided
Additional Medicaid covered services, beyond existing limitations, including personal care services, sleep cycle support, home modifications, equipment and assisted services in lieu of members needing to be admitted to an acute care hospital or nursing facility	138	\$1,650,902	Additional personal care services, beyond existing waiver limitations in lieu of members needing to be admitted to a nursing facility	102	\$1,106,693	Additional personal care services, personal care services, beyond existing waiver limitation, sleep cycle support, and home delivered meals in lieu of members needing to be admitted to a nursing facility	779	\$9,336,000
Non-Covered services including private nurse, PET scans, CPAP equipment and sleep cycle support in lieu of members needing to access ICU, acute hospital, or nursing facility services	187	\$4,988,791	Non-Covered services covering a wide range of equipment, orthotics, testing, physician services and outpatient surgery in lieu of members needing to access acute hospital, home health, or more intensive physical or behavioral health services	44	\$300,953	Non-Covered services Sleep studies, testing, and home health in lieu of members needing to access to acute hospital, or nursing facility services	94	\$2,044,000
Totals	325	\$6,639,693	Totals	146	\$1,407,645	Totals	873	\$11,380,000

KANCARE TOTAL	(January - September 2018)				
Members	1,300				
Value of Services Avoided	\$19,427,338				



Amerigroup	Unduplicated Members	Value of Services Avoided	Sunflower	Unduplicated Members	Value of Services Avoided	United	Unduplicated Members	Value of Services Avoided
Additional Medicaid covered services, beyond existing limitations, including personal care services, sleep cycle support, home modifications, equipment and assisted services in lieu of members needing to be admitted to an acute care hospital or nursing facility	160	\$3,814,043	Additional personal care services, beyond existing waiver limitations in lieu of members needing to be admitted to a nursing facility	161	\$2,460,914	Additional personal care services, personal care services, beyond existing waiver limitation, sleep cycle support, and home delivered meals in lieu of members needing to be admitted to a nursing facility	596	\$7,174,000
Non-Covered services including private nurse, PET scans, CPAP equipment and sleep cycle support in lieu of members needing to access ICU, acute hospital, or nursing facility services	224	\$5,696,492	Non-Covered services covering a wide range of equipment, orthotics, testing, physician services and outpatient surgery in lieu of members needing to access acute hospital, home health, or more intensive physical or behavioral health services	87	\$260,137	Non-Covered services Sleep studies, testing, and home health in lieu of members needing to access to acute hospital, or nursing facility services	107	\$1,,476,000
Totals	384	\$9,510,536	Totals	248	\$2,721,051	Totals	703	\$8,650,000

KANCARE TOTAL	(January - December 2017)
Members	1,335
Value of Services Avoided	\$20,881,587

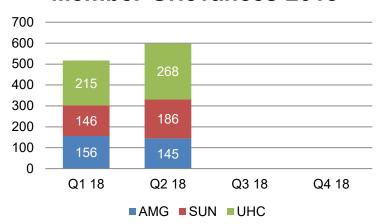


# **KANCARE MEMBER RIGHTS**

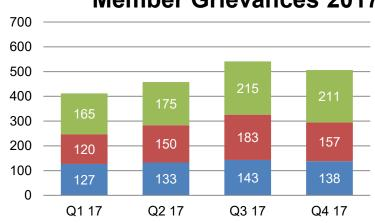


### Grievances and Appeals Received-Members

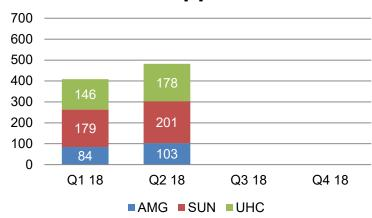
#### **Member Grievances 2018**



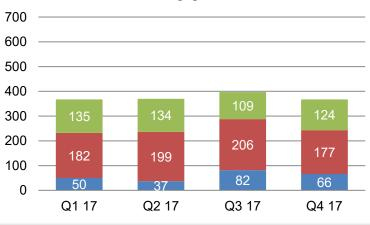
#### **Member Grievances 2017**



### **Member Appeals 2018**



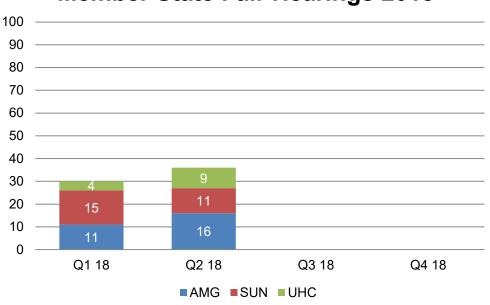
### **Member Appeals 2017**





### State Fair Hearing Received - Members

### **Member State Fair Hearings 2018**



### **Member State Fair Hearings 2017**

