122 S.W. 7th Street Topeka, KS 66603



phone: 785-296-6800 fax: 785-296-5956 www.KansasHighwayPatrol.org

Colonel Herman T. Jones, Superintendent

Laura Kelly, Governor

#### **Homeland Security Funding**

Major Eric Sauer, East Region Executive Commander for the Kansas Highway Patrol

The Kansas Highway Patrol Homeland Security Office (HSO) has served as the Governor-appointed State Administrative Agency (SAA) for the Homeland Security Grant Program (HSGP) since 2001 and the Non-Profit Security Grant Program (NSGP) since 2018. The State of Kansas is divided into seven Homeland Security Regions with each represented by a governing council made up of local volunteers from various disciplines. As the SAA, the Patrol is responsible for pass-through and oversight of the HSGP and NSGP.

In fiscal year 2020, the HSGP received nearly \$4.1M in DHS appropriated funds. The monetary award is distributed among five sub-recipients to be allocated across the state to implement investments that build, sustain, and deliver core capabilities through planning, equipment, training, and exercise activities.

Calendar year 2020 was a difficult year with not being able to provide in-person training and exercise activities. Most trainings were canceled or offered virtually when possible.

Fiscal year 2020 funding was used to secure and sustain several state projects such as an existing Patrol Fusion Center Analyst to work in the Kansas Intelligence Fusion Center (KFIC). The Intelligence Analyst assists with analysis and dissemination of intelligence information to law enforcement in Kansas and beyond. Additionally, fiscal year 2020 funding was secured to sustain radiation detection and identification equipment to assist state partners in detecting, locating, measuring, and identifying radiological sources when needed.



# Joint Committee on Kansas Security

Captain Justin Bramlett

The State of Kansas' designated State Administrative Agency (SAA) for all Homeland Security Grant Program funding; is the Kansas Highway Patrol (KHP).

Homeland Security/Emergency Operations is the entity within the KHP responsible for pass-through and oversight of the Homeland Security Grant Program (HSGP) and Nonprofit Security Grant Program (NSGP) for funding of preparedness and security enhancements to help *Prepare*, *Prevent*, *Respond*, *Mitigate* and *Recover* from acts of terrorism or other catastrophic events.

The HSGP and NSGP provide funding to close preparedness gaps through Planning, Organization, Equipment, Training and Exercise.

The Patrol oversees Project Development activities across the state which begin at the local level and include a vetting process before review by a Senior Advisory Council (SAC).

The timeline of activities begin a year in advance of funding, to prioritize our greatest preparedness gaps, eliminate duplication, foster a whole community approach, and fund activities that meet several state and federal requirements.

### The Process behind the funding

The timeline of activities begin at the local level with project development, putting together projects based on preparedness gaps identified in the THIRA/SPR.

#### January-June

SPR (Stakeholder Preparedness Review) Activities- coordinate with SAA if facilitation needed

Project Development- must be tied to SPR

#### **July-October**

Council Chair or designee submits council approved project workbook to Advisory/Group for vetting NLT September 1<sup>st</sup>

Advisory/Group respond back to Regional Chair and project manager NLT October 1st

Regional Chair or designee submits council approved project workbooks with the completed Training Pre-Authorization form and Vetting form to the SAA NLT *October 31*<sup>st</sup>

Project Development	Vetting	Project to Advisory Group	Advisory Group Response	Regional Approval	Final Projects to SAA	SAC Approval	Appeal
(FY22: Jan-June 2021)	(FY22: July-Oct 2021)	(FY22: No Later Than Sept 1 <sup>st</sup> )	(FY22: No Later Than Oct 1 <sup>st</sup> )	(FY22: Oct 2021)	(FY22: Oct 31 <sup>st</sup> , 2021)	(FY22: Jan 2022)	(Jan-NOFO)

## How gaps are identified for project development

#### **SPR Process**

Communities use the THIRA (Threat and Hazard Identification and Risk Assessment) to assess their risk and set capability targets that reflect their preparedness goals.

Communities then use the SPR to answer the following questions:

- What are our current capabilities?
- What gaps exist between our targets and the capabilities we currently have?
- How can we address our capability gaps and sustain our current capabilities?

Communities identify gaps in five different areas: Planning, Organization, Equipment, Training, and Exercises (POETE). They also indicate whether achieving each of their capability targets is a high, medium, or low priority. Communities also rate their degree of confidence in their estimates of their current capabilities using a five-point scale, with a five indicating higher confidence.

Communities can use the THIRA/SPR process to better understand how to address their most challenging risks and achieve specific preparedness goals. They can use the results to support a variety of preparedness activities, including planning, training, and exercises. The THIRA/SPR also makes it easier for communities to direct resources where they will be most effective.

From this information, projects are developed to address the gaps identified in the THIRA/SPR.

### Development to Pre-Approval of Funding Proposals

Once the SAC determines what project proposals are supportable the state is ready for the Notice of Funding Opportunity (NOFO) to be released with grant guidance and allocations are adjusted for submission.

The SAA roles up approximately 60-80 projects into one Investment Justification (IJ) and we apply for the funding opportunity as the Recipient.

After award, the SAA is responsible for oversight, program management, communication with our subrecipients, project managers, fiscal agents, state and federal partners.

We pass-through the funds to our subrecipients, drawing down funds as costs are incurred.

Currently the unit is managing eight open programs which bring \$25,515,102 in resources to the state.

### Funding Requirements

### The HSGP is an 80%/20% split with additional minimum spend requirements which include:

#### National Priorities- defined by FEMA/DHS

- Enhancing cybersecurity 7.5 percent
- Enhancing the protection of soft targets/crowded places 5 percent
- Enhancing information and intelligence sharing and analysis, and cooperation with federal agencies, including DHS 5 percent
- Combating domestic violent extremism 7.5 percent
- Addressing emergent threats (e.g., transnational criminal organizations, unmanned aircraft systems [UASs], weapons of mass destruction [WMD], etc.) 5 percent

#### Kansas Priorities- defined by The Kansas Adjutant General\* (Signing Authority):

- 1. Cybersecurity- **SA target= 25%**
- 2. Enhancing the Protection of Soft Targets/Crowded Places
- 3. Enhancing Information and Intelligence Sharing and Cooperation
- 4. Addressing Emergent Threats
- 5. Deployable Resources

25% of **OVERAL** funding must support Law Enforcement Activities defined in the National Framework.



Why does Law Enforcement get 25% of the funding?

Per section 2006 of the Homeland Security Act of 2002, as amended (6 U.S.C. § 607)

DHS/FEMA is required to ensure that at least 25 percent of grant funding appropriated for grants awarded under HSGP's authorizing statute are used for law enforcement terrorism prevention activities.

## Project Funding Overview 2020

Investment

Funding

Region /

**Project Name** 

Year	Agency					•		٠.۶	,	_qu.pct	•		2//01/0100		¥
		TAG Fusion Center Project	Information and	\$	90,492.00	\$	-	\$	90,492.00	\$ -	\$	-	\$ -		
FY 2020	State	Coordinator	Intelligence Sharing											100%	\$ 90,492.00
		Critical Infrastructure Liaison -		\$	57,250.00	\$	14,250.00	\$	33,000.00	\$ -	\$	10,000.00	\$ -		
FY 2020	State	Cybersecurity	Cybersecurity											9%	\$ 5,295.00
			Information and	\$	57,619.00	\$	-	\$	54,719.00	\$ -	\$	2,900.00	\$ -		
FY 2020	State	KHP Fusion Center Analyst	Intelligence Sharing											100%	•
FY 2020	State	ESF 11 Sustainment	Agricultural Security	\$	113,000.00	\$	44,000.00	\$	-	\$ 3,000.00		15,000.00		12%	\$ 14,000.00
			Information and	\$	96,301.00	\$	-	\$	96,301.00	\$ -	\$	-	\$ -		
FY 2020	State	KBI Fusion Center Analyst	Intelligence Sharing							,				100%	\$ 96,301.00
			Planning, Training,	\$	90,000.00	\$	90,000.00	\$	-	\$ -	\$	-	\$ -		
<b>5</b> 1/ 2222		Regional Emergency Management	Exercise, and											<b>-</b> 0.4	
FY 2020	State	Support	Coordination			_		_					1	7%	\$ 6,429.00
E) / 2020		CRMCS Statewide Accountability	Operational	\$	22,000.00	\$	-	\$	-	\$ 22,000.00	\$	-	\$ -	250/	<b>.</b>
FY 2020	State	Equipment Sustainment	Coordination		222 222 22					4			4 40 000 00	25%	\$ 5,500.00
			Planning, Training,	\$	203,388.00	\$	100,000.00	\$	-	\$ -	Ş	93,300.00	\$ 10,088.00		
EV 2020	CLALA	D	Exercise, and											<b>C</b> 0/	ć 12.022.00
FY 2020	State	Preparedness	Coordination		25 222 22	_	25 222 22			<b>A</b>			<b>A</b>	6%	\$ 12,033.00
			Planning, Training,	\$	25,000.00	\$	25,000.00	\$	-	\$ -	\$	-	\$ -		
FV 2020	Ctata	Citing Comp	Exercise, and											170/	ć 4.250.00
FY 2020	State	Citizen Corps	Coordination	<u> </u>	40,000,00	<u> </u>	40,000,00	۸.		<b>.</b>	<b>,</b>		<u> </u>	17%	\$ 4,250.00
		Cront Diamaina/Cubmissian and	Planning, Training,	\$	40,000.00	\$	40,000.00	\$	-	\$ -	\$	-	\$ -		
FY 2020	Ctata	Grant Planning/Submission and	Exercise, and Coordination											00/	¢
	State	State Preparedness Report		۲.	0.000.00	۲.		۸.		¢ 8,000,00	۲		ė.	0%	•
FY 2020	State	Drone Detection & Security	Emergent Threats	\$	8,000.00	\$	-	\$ \$	-	\$ 8,000.00	\$	-	\$ -	100%	\$ 8,000.00
EV 2020	Ctata	Dadiation Identification	Soft Targets/Crowded	\$	13,000.00	\$	-	Ş	-	\$ 13,000.00	\$	_	Ş -	1000/	ć 12.000.00
FY 2020	State	Radiation Identification	Places	<b>,</b>	2 4 0 0 0 0	۲.		۸.		ć 2.400.00	<b>,</b>		<b>.</b>	100%	•
FY 2020	State	Cybersecurity - Equipment	Cybersecurity	\$ ¢	2,100.00	\$		\$	-	, 2,200.00		10,000,00	\$ -	10%	\$ 210.00
EV 2020	Ctata	TAG Election Security -	Cubarcagurit	\$	14,250.00	\$	4,250.00	\$	-	\$ -	\$	10,000.00	\$ -	00/	<u></u>
FY 2020	State	Cybersecurity	Cybersecurity	<u> </u>	E 400.00	۲.	E 400.00			<u> </u>	,		<b>.</b>	0%	<b>&gt;</b> -
EV 2020	Ctata	Election Security - Soft	Soft Targets/Crowded	\$	5,100.00	\$	5,100.00	\$	-	\$ -	\$	-	\$ -	220/	ć 1.700.00
FY 2020	State	Targets/Crowded Places	Places											33%	\$ 1,700.00

**Planning** 

Organization

**Equipment** 

**Training** 

**Exercise** 

LE %

**Funding Amount** 

LE\$

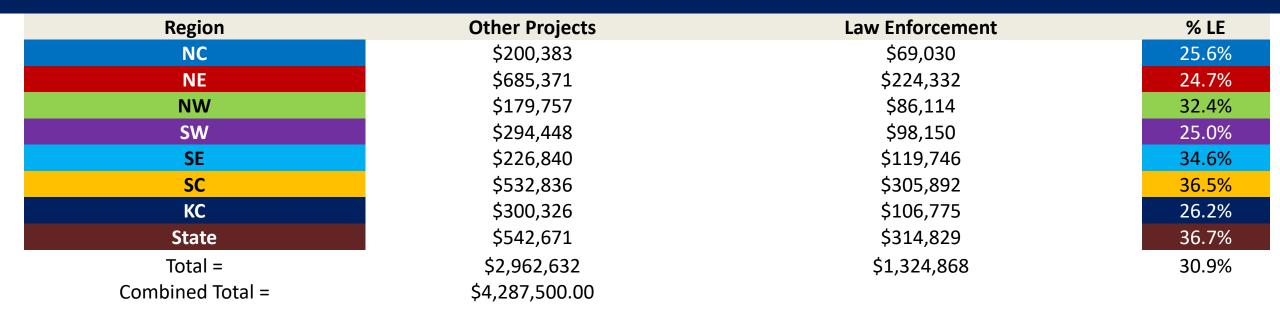
## Project Funding Overview FY 2020 Statewide

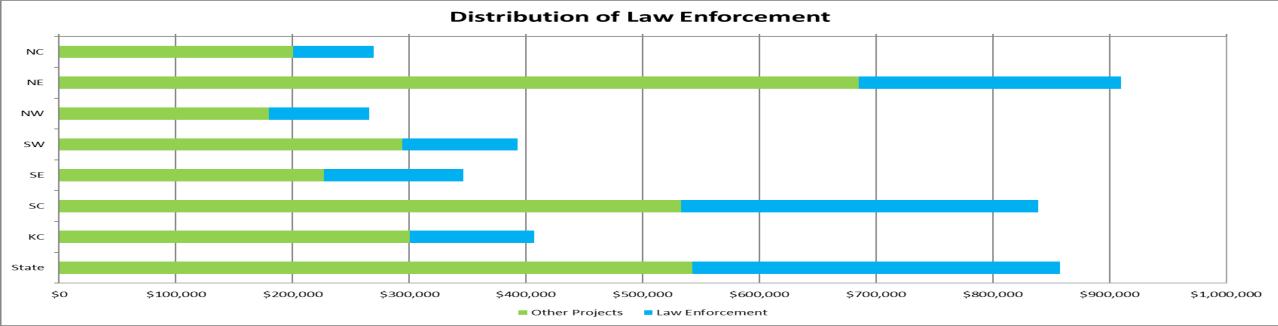
Investment	NC	NE	NW	SW	SE	SC	KC	State	Total
Deployable Response Resources	\$105,565	\$103,272	\$153,881	\$98,150	\$129,200	\$244,207	\$94,110	\$0	\$928,385
Emergency Communications	\$107,500	\$346,000	\$40,000	\$172,890	\$27,675	\$0	\$0	\$0	\$694,065
Planning, Training, Exercise, and Coordination	\$0	\$0	\$0	\$0	\$0	\$0	\$146,150	\$358,388	\$504,538
Operational Coordination	\$14,756	\$168,000	\$23,500	\$41,000	\$0	\$130,500	\$46,856	\$22,000	\$446,612
Emergent Threats	\$7,650	\$0	\$17,000	\$0	\$0	\$288,084	\$30,000	\$8,000	\$350,734
Information and Intelligence Sharing	\$0	\$0	\$0	\$0	\$0	\$0	\$47,775	\$244,412	\$292,187
Cybersecurity	\$13,471	\$75,946	\$18,197	\$19,929	\$17,329	\$38,000	\$20,355	\$73,600	\$276,827
Soft Targets/Crowded Places	\$7,000	\$111,000	\$0	\$35,000	\$100,754	\$0	\$1,500	\$18,100	\$273,354
Public Health, Medical Response, and Mass Care	\$0	\$60,000	\$0	\$6,000	\$54,299	\$96,000	\$0	\$0	\$216,299
Agricultural Security	\$0	\$0	\$0	\$0	\$0	\$0	\$0	\$113,000	\$113,000
Total Invested in Projects =	\$255,942	\$864,218	\$252,578	\$372,969	\$329,257	\$796,791	\$386,746	\$837,500	\$4,096,001
M&A =	\$13,471.00	\$45,485.00	\$13,293.00	\$19,629.00	\$17,329.00	\$41,937.00	\$20,355.00	\$20,000.00	\$191,499.00
Total =	\$269,413	\$909,703	\$265,871	\$392,598	\$346,586	\$838,728	\$407,101	\$857,500	\$4,287,500

## Funding of Core Capabilities 2020

Core Capability	NC	NE	NW	SW	SE	SC	KC	State	Total
<b>Operational Coordination</b>	\$14,756	\$168,000	\$23,500	\$41,000	\$0	\$130,500	\$190,006	\$433,488	\$1,001,250
On Scene Security Protection and Law									
Enforcement	\$57,990	\$50,272	\$51,999	\$98,150	\$54,299	\$384,084	\$30,000	\$0	\$726,794
Mass Search and Rescue Operations	\$41,655	\$0	\$47,278	\$0	\$129,200	\$244,207	\$29,400	\$0	\$491,740
Operational Communications	\$0	\$271,000	\$0	\$85,640	\$27,675	\$0	\$0	\$0	\$384,315
Cybersecurity	\$13,471	\$75,946	\$18,197	\$19,929	\$17,329	\$38,000	\$20,355	\$131,219	\$334,446
Public Information and Warning	\$107,500	\$75,000	\$40,000	\$87,250	\$0	\$0	\$0	\$0	\$309,750
Intelligence and Information Sharing	\$0	\$0	\$0	\$0	\$0	\$0	\$47,775	\$186,793	\$234,568
Environmental Response/Health and Safety	\$13,570	\$53,000	\$17,830	\$0	\$0	\$0	\$64,710	\$0	\$149,110
Interdiction and Disruption	\$0	\$61,000	\$0	\$0	\$0	\$0	\$0	\$8,000	\$69,000
Access Control and Identity Verification	\$7,000	\$50,000	\$0	\$35,000	\$0	\$0	\$1,500	\$0	\$93,500
Physical Protective Measures	\$0	\$0	\$0	\$0	\$100,754	\$0	\$0	\$0	\$100,754
Public Health Healthcare and Emergency									
Medical Services	\$0	\$60,000	\$0	\$6,000	\$0	\$0	\$0	\$0	\$66,000
Planning	\$0	\$0	\$0	\$0	\$0	\$0	\$0	\$40,000	\$40,000
Fire Management and Suppression	\$0	\$0	\$36,774	\$0	\$0	\$0	\$0	\$0	\$36,774
Community Resilience	\$0	\$0	\$0	\$0	\$0	\$0	\$3,000	\$25,000	\$28,000
Screening Search and Detection	\$0	\$0	\$17,000	\$0	\$0	\$0	\$0	\$0	\$17,000
Threat and Hazards Identification	\$0	\$0	\$0	\$0	\$0	\$0	\$0	\$13,000	\$13,000
Mass Care Services	\$0	\$0	\$0	\$0	\$0	\$0	\$0	\$0	\$0
Supply Chain Integrity and Security	\$0	\$0	\$0	\$0	\$0	\$0	\$0	\$0	\$0
Total Invested in Projects =	\$255,942	\$864,218	\$252,578	\$372,969	\$329,257	\$796,791	\$386,746	\$837,500	\$4,096,001
M&A =_	\$13,471	\$45,485	\$13,293	\$19,629	\$17,329	\$41,937	\$20,355	\$20,000	\$191,499
Total =	\$269,413	\$909,703	\$265,871	\$392,598	\$346,586	\$838,728	\$407,101	\$857,500	\$4,287,500

#### FY 2020 Law Enforcement Set-a-Side





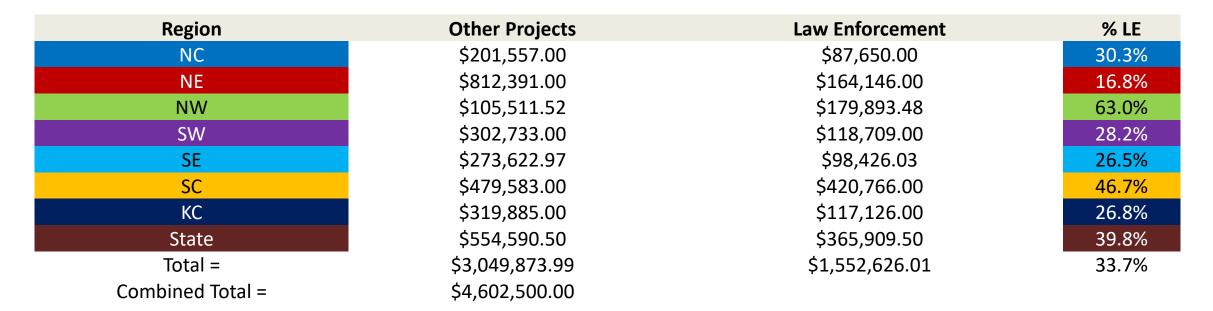
# **Project Funding Overview 2021**

Funding Year	Region / Agency	Project Name	Investment	Fund	ling Amount	ı	Planning	Org	anization	Equipment	7	raining	Exercise	LE %	LE \$
FY 2021		State KDA Agriculture Security and ESF 11 Sustainment	Agricultural Security	\$	113,500.00	\$	52,500.00	\$	-	\$ 5,000.00	\$	5,000.00	\$ 51,000.00	13%	\$ 14,500.00
FY 2021	State		Intelligence and Information Sharing	\$	57,619.00	\$		\$	54,719.00	\$ -	\$	2,900.00	\$ -	100%	\$ 57,619.00
			Planning, Training, Exercise, and	\$	37,000.00	\$	37,000.00	\$	-	\$ -	\$	-	\$ -	.=./	
FY 2021			Coordination Planning, Training, Exercise, and	\$	90,000.00	\$	90,000.00	\$	-	\$ -	\$	-	\$ -	17%	\$ 6,167.00
FY 2021		Management Support	Coordination Planning, Training,	\$	216,639.00	\$	125,000.00	\$	_	\$ -	\$	76,200.00	\$ 15,439.00	7%	\$ 6,429.00
FY 2021			Exercise, and Coordination											17%	\$ 36,000.00
FY 2021		Planning/Submission & Stakeholder	Planning, Training, Exercise, and Coordination	\$	40,000.00	\$	40,000.00	\$	-	\$ -	\$	-	\$ -	0%	\$ -
FY 2021		·	Intelligence and Information Sharing	\$	96,301.00	\$	- 1	\$	87,452.00	\$ -	\$	8,849.00	\$ -	100%	
FY 2021		•	Intelligence and Information Sharing	\$	92,000.00	\$	-	\$	92,000.00	\$ -	\$	-	\$ -	100%	\$ 92,000.00
FY 2021		State TAG Cybersecurity Critical Infrastructure Liaison	Cybersecurity	\$	57,250.00	\$	14,250.00	\$	23,000.00	\$ -	\$	20,000.00	\$ -	9%	\$ 5,295.00
FY 2021		•	Operational Coordination	\$	22,000.00	\$	-	\$	-	\$ 22,000.00	\$	-	\$ -	6%	\$ 1,250.00
FY 2021		State KHP Clearview AI	Combatting Domestic Violent Extremism	\$	47,985.00	\$	-	\$	-	\$ 47,985.00	\$	-	\$ -	50%	\$ 23,992.50
FY 2021		_	Combatting Domestic Violent Extremism	\$	23,706.00	\$		\$	-	\$ -	\$	23,706.00	\$ -	100%	\$ 23,706.00
FY 2021	State	State KDA Security and IT Developer	Cybersecurity	\$	6,500.00	\$	-	\$	6,500.00	\$ -	\$	-	\$ -	10%	·
FY 2021	State	State KDEM Cybersecurity Training	Cybersecurity	\$	10,000.00	\$		\$	-	\$ -	\$	10,000.00	\$ -	20%	\$ 2,000.00

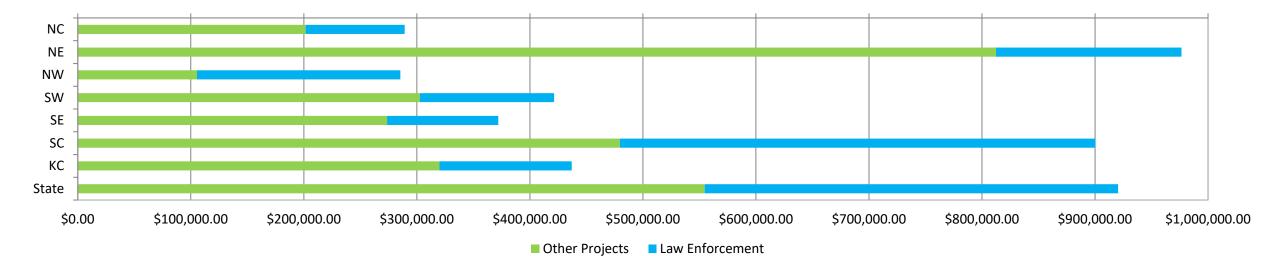
# Funding of Core Capabilities 2021

Core Capability	NC	NE	NW	SW	SE	SC	КС	State	Total
Cybersecurity	\$72,302	\$245,000	\$42,647.50	\$105,361	\$17,329	\$145,000	\$109,253	\$73,750	\$810,643
Operational Coordination	\$0	\$90,000	\$16,081.62	\$20,000	\$0	\$26,000	\$166,771	\$328,639	\$647,492
Intelligence and Information Sharing	\$21,995	\$83,906	\$21,405.38	\$31,609	\$27,904	\$41,000	\$53,775	\$317,611	\$599,205
Environmental Response/Health and Safety	\$8,800	\$360,000	\$0.00	\$0	\$114,000	\$0	\$40,023	\$0	\$522,823
Interdiction and Disruption	\$70,650	\$15,240	\$0	\$50,100	\$0	\$332,331	\$31,000	\$0	\$499,321
Operational Communications	\$0	\$16,064	\$0	\$98,300	\$48,198	\$138,000	\$0	\$0	\$300,562
Mass Search and Rescue Operations	\$51,000	\$105,000	\$37,251.00	\$0	\$0	\$0	\$14,338	\$0	\$207,589
Planning	\$10,500	\$0	\$0	\$0	\$0	\$0	\$0	\$153,500	\$164,000
Public Information and Warning	\$32,500	\$0	\$0	\$0	\$0	\$128,000	\$0	\$0	\$160,500
Screening Search and Detection	\$0	\$0	\$153,750	\$0	\$0	\$0	\$0	\$0	\$153,750
Physical Protective Measures	\$0	\$0	\$0	\$0	\$82,072	\$0	\$0	\$0	\$82,072
Access Control and Identity Verification	\$7,000	\$0	\$0	\$20,000	\$50,000	\$0	\$0	\$0	\$77,000
Critical Transportation	\$0	\$0	\$0	\$75,000	\$0	\$0	\$0	\$0	\$75,000
Fire Management and Suppression	\$0	\$0	\$0	\$0	\$0	\$45,000	\$0	\$0	\$45,000
Community Resilience	\$0	\$0	\$0	\$0	\$0	\$0	\$0	\$37,000	\$37,000
Public Health Healthcare and Emergency									
Medical Services	\$0	\$0	\$0	\$0	\$13,944	\$0	\$0	\$0	\$13,944
Supply Chain Integrity and Security	\$0	\$12,500	\$0	\$0	\$0	\$0	\$0	\$0	\$12,500
Total Invested in Projects =	\$274,747	\$927,710	\$271,135	\$400,370	\$353,447	\$855,331	\$415,160	\$910,500	\$4,408,400
M&A =	\$14,460	\$48,827	\$14,270	\$21,072	\$18,602	\$45,018	\$21,851	\$10,000	\$194,100
Total =	\$289,207	\$976,537	\$285,405	\$421,442	\$372,049	\$900,349	\$437,011	\$920,500	\$4,602,500

#### FY 2021 Law Enforcement Set-a-Side



#### **Distribution of Law Enforcement**



# Physical resources overview

Region	Program Year	Program	Project Title	Item	Quantity	Unit Cost
WIID.	204.4	I/IID				A 00 576 00
KHP	2014	KHP	CBRNE Bomb Response Truck	Explosive ordnance disposal body	1	\$ 99,576.00
TAG	2019	SHSP	E.M. Support	GSA Vehicle Leases 3-21 to 4/21	7	\$ 90,000.00
KHP	2015	SHSP	Non-Energetic Remote	Power Hawk Kit		\$ 33,700.00
NW	2020	SHSP	EOD Response	Power Hawk NERAT Kit w/kart	1	\$ 18,926.25
TAG	2012	SHSP	TAG - Cyber Security	Splunk Enterprise Perpetual, 2 GB day	1	\$ 17,613.00
TAG	2015	SHSP	Fusion Center	HPM-2 Degausser	1	\$ 14,990.00
KHP	2020	SHSP	Radiation Identification-Equipment	Identifinder R300 ZH (nanoRaider ZH)	1	\$ 11,088.00
KHP	2020	SHSP	Radiation Identification-Equipment	Identifinder R300 ZH (nanoRaider ZH)	1	\$ 11,088.00
TAG	2012	SHSP	TAG - Cyber Security	R815 Chassis for up to six 2.5 in Hard Drives	1	\$ 8,950.17
KDWPT	2018	SHSP	Air/Patrol Boat	Night vision Goggles	1	\$ 7,118.57
KDWPT	2018	SHSP	Air/Patrol Boat	Night vision Goggles	1	\$ 7,118.57
KDWPT	2018	SHSP	Air/Patrol Boat	Night vision Goggles	1	\$ 7,118.57
KDWPT	2012	SHSP	Search and Rescue	Night Vision Goggles	1	\$ 6,108.16
KDWPT	2012	SHSP	Search and Rescue	Night Vision Goggles	1	\$ 6,108.16
KDWPT	2012	SHSP	Search and Rescue	Night Vision Goggles	1	\$ 6,108.16
KDWPT	2012	SHSP	Search and Rescue	Night Vision Goggles	1	\$ 6,108.16
KDWPT	2012	SHSP	Search and Rescue	Night Vision Goggles	1	\$ 6,108.16
TAG	2015	SHSP	Fusion Center	DB-4000 Destruction Device (120V)	1	\$ 6,009.00



#### **Captain Justin Bramlett**

Kansas Highway Patrol Homeland Security & Emergency Operations Unit Commander 122 SW 7<sup>th</sup> Topeka, KS 66603 (785) 296-6800 (Office) Justin.Bramlett@ks.gov

#### Lieutenant Josh Weber K-255

Kansas Highway Patrol Emergency Operations & Homeland Security 122 SW 7<sup>th</sup> Topeka, KS 66603 (785) 296-6800 (Office) (913) 568-0463 (Cell) Josh.Weber@KS.GOV

#### **Lieutenant Edna Cordner K-299**

Kansas Highway Patrol Homeland Security & Emergency Operations 122 SW 7<sup>th</sup> Street W Topeka, KS 66603-3847 785-296-2444 (Office) 785-207-0423 (Cell) Edna.cordner@ks.gov

#### **Melanie Lawrence**

Homeland Security & Emergency Operations
Program Consultant II
122 SW 7<sup>th</sup> Street
Topeka, KS 66603-3847
785-296-6654 (Office)
785-256-5191 (Cell)
Melanie.Lawrence@ks.gov



# Questions?